



# Erasmus Without Paper in numbers

Janina Mincer-Daszkiewicz University of Warsaw, Poland



15 June 2023



## Table of contents



Trasmus+ programme and its business processes

The architecture of the EWP network

☆ Challenges

Tools for monitoring and measuring network operation







# Erasmus+ programme (statistics from 2021)






https://erasmus-plus.ec.europa.eu/resources-and-tools/statistics-and-factsheets



- coordinated by European University Foundation – finansing for years 2022-2024 (with possible extension).
- ✓ 2021-2027: Digital transformation one of the main priorities of the new Erasmus+ Programme.
- ✓ 2022: European Student Card Initiative, the European policy umbrella that encompasses EWP, listed by the European Commission Communication on a European strategy for universities as one of the four flagships to boost the European dimension in higher education and research.



December 2018: EWP Network launch conference in Ghent, live data

exchanges between different types of systems.



# Milestones of Erasmus Without Paper (EWP)



EUROPEAN STUDENT



# Timeline of digitalisation and implemented processes



 $\checkmark$  Digitalisation of processes scheduled for **2022** 

✓ Interinstitutional Agreements (IIAs)

✓ Learning Agreements (LAs)

 $\checkmark$  Digitalisation of processes scheduled for **2023** 

Nominations

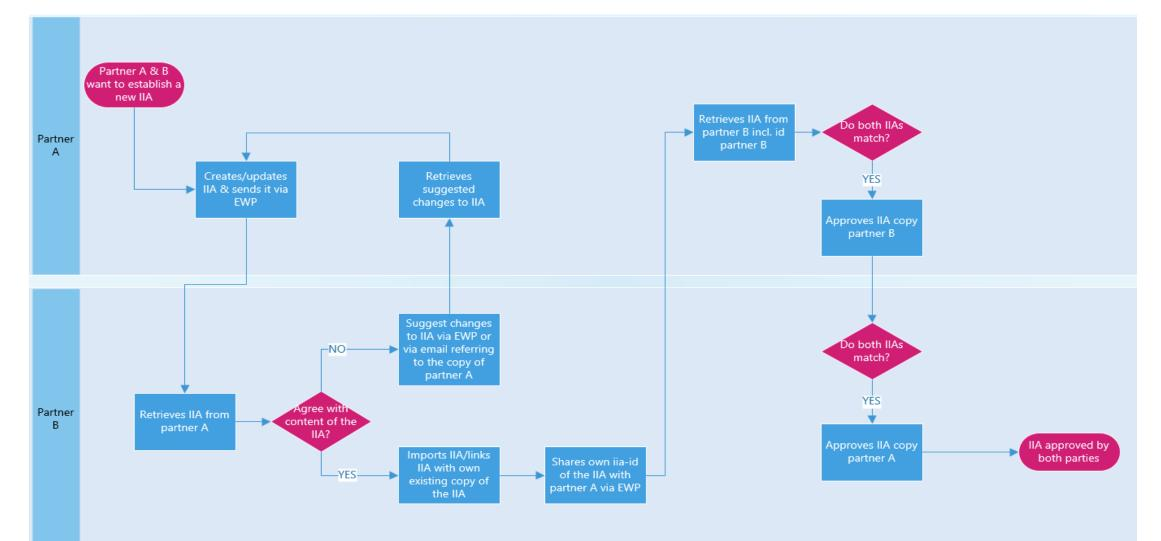
- < Transcripts Of Records
- ✓ Next years
  - ✓ Further digitalizing Erasmus+ mobility processes











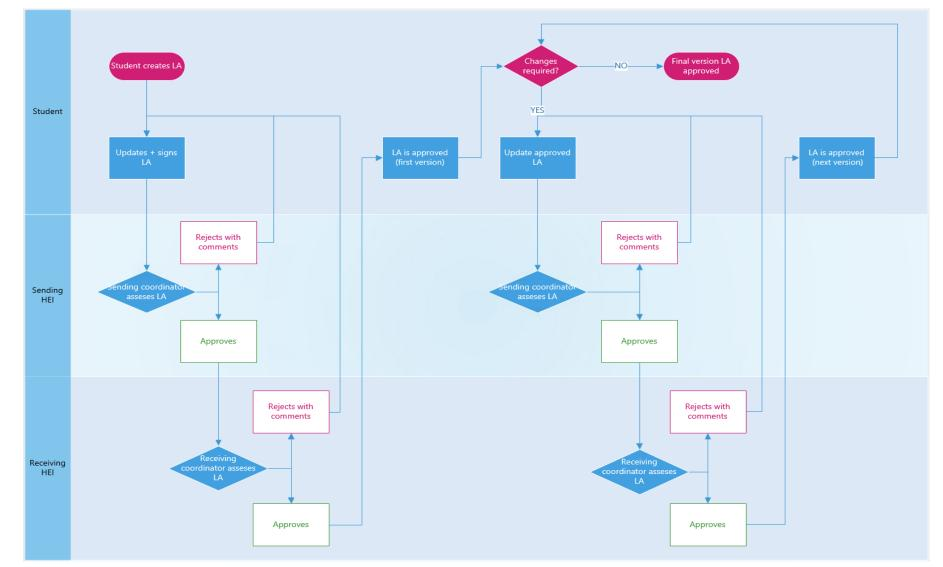
The graph has been developed under the EWP+ initiative





# High level process for Learning Agreements



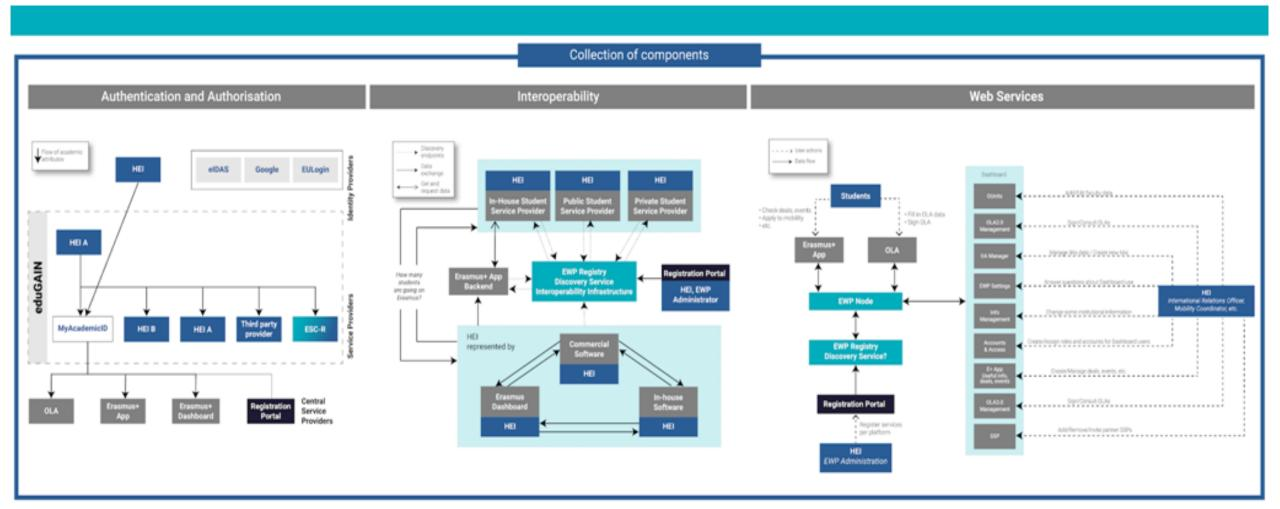


The graph has been developed under the EWP+ initiative









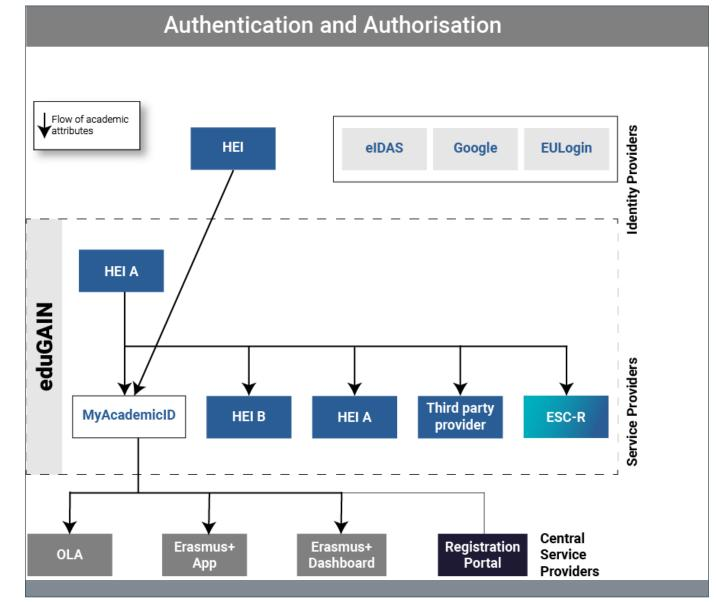
The architecture graph has been developed under the EDSSI project



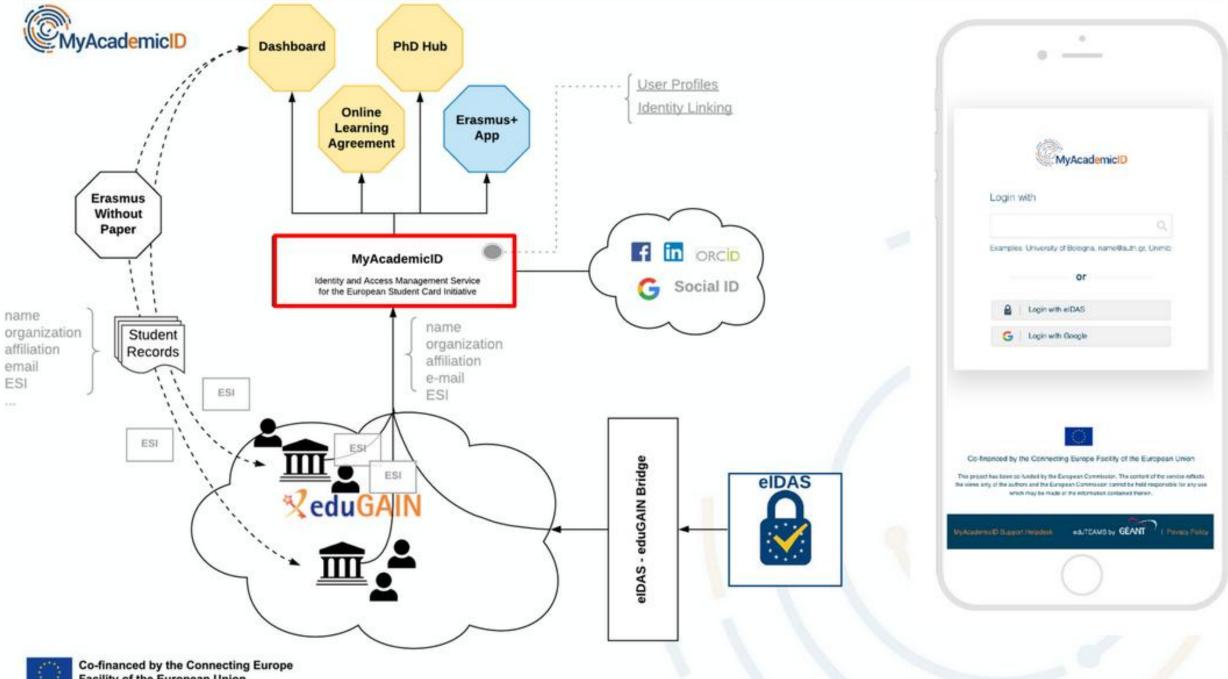


### Architecture - Authentication and Authorisation









Facility of the European Union



# **Registration portal – EWP admin**

https://registrationportal.erasmuswithoutpaper.eu/





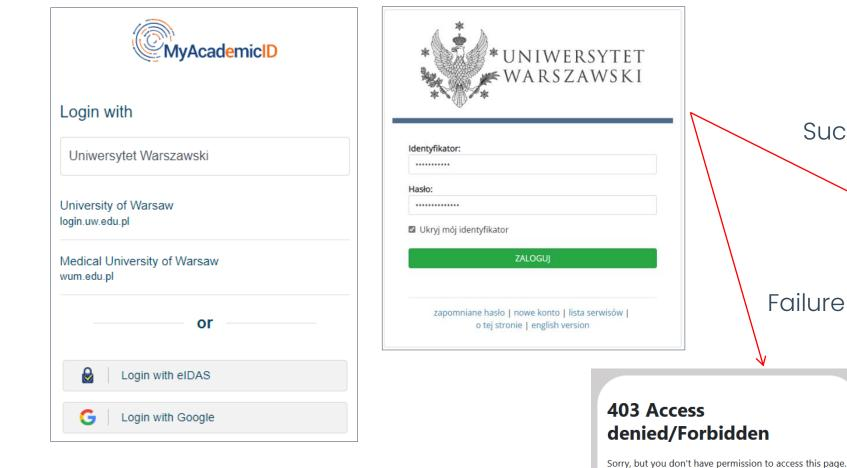
#### Attribute Consent Attributes Options You are logging in to external service using Central Authentication System of the University of Warsaw. The terms of service are available at https://it.uw.edu.pl/en/uslugi/UslugiMojLoginCAS The service you are trying to log in to will receive the following attributes: Success Attribute Value(s) E-mail J.Mincer-Daszkiewicz@minuw.edu.pl SCHAC home organization uw.edu.pl Affiliation faculty Targeted ID/Persistent ID binshbdtemrllso77zdb90oos@lo gin.uw.edu.pl Principal name binahbdtemrllao77zdb90ooa@lo gin.uw.edu.pl urn:oid:1.3.6.1.4.1.5923.1.1.1. urn:geant:erasmuswithoutpape Failure n.eu:exp:admin Scoped affiliation faculty@login.uw.edu.pl Unique ID binahbdtemrllao77zdb9@cca@lo gin.uw.edu.pl Home organization uw.edu.pl Home organization type university Display name Janina Nincer-Daszkiewicz Connon name Janina Mincer-Daszkiewicz Mincen-Daszkiewicz Surnane If you feel this is a mistake and you should have access Given name Janina

CONFIRM

CANCEL

Go back to main page

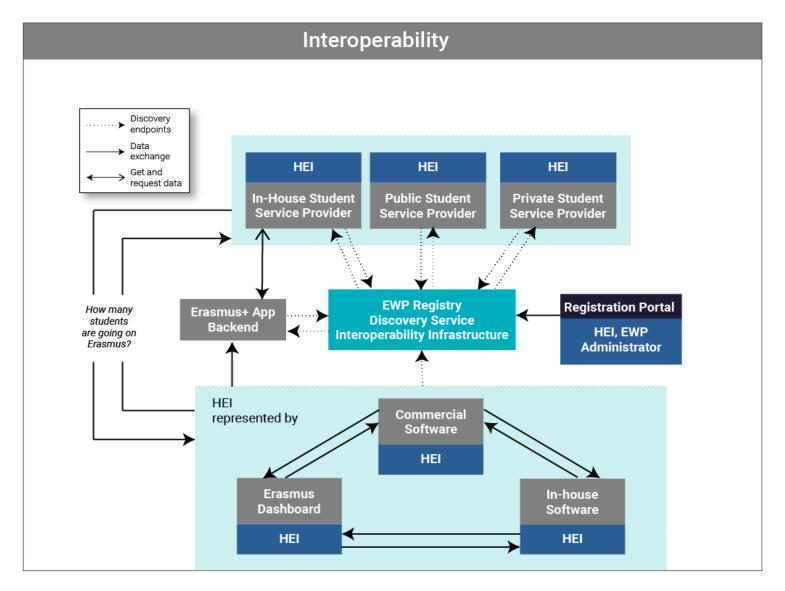
to this page, please contact the site administrator.





### Architecture - Interoperability



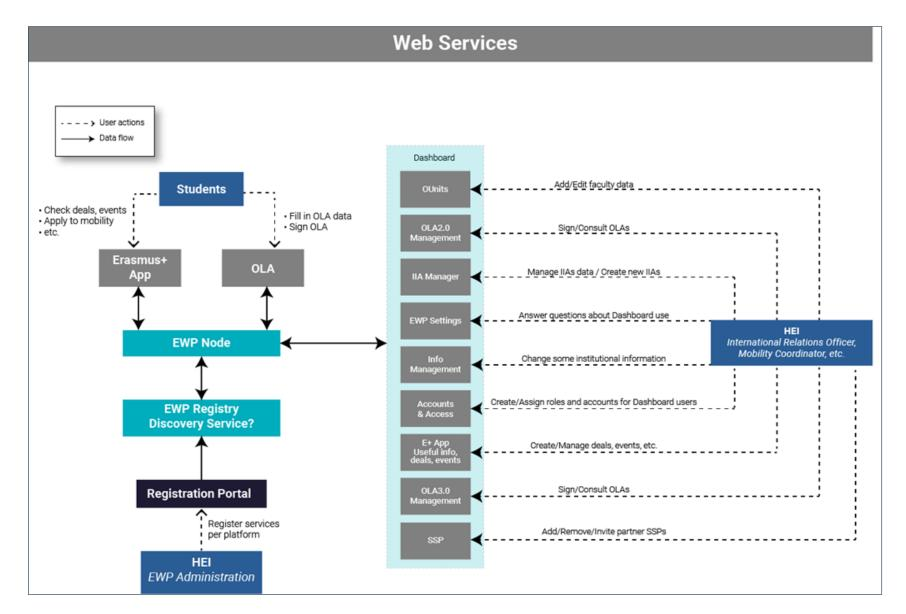


Registry https://registry.erasmuswithutpaper.eu (3188 HEIs)



### **Architecture – Web services**







<b>EWP</b> Dashboard		Online Learning Outgoing Students	Agreement	karaoglanoglou@gmail.com 📔 🎻 🧳 🕼 🕩			
My University	~	Total Agreements: 246	Active Filters:				₽ FILTERS
OLA G Outgoing Students C Incoming Students	^	STUDENT FIRSTNAME	STUDENT LASTNAME	START MOBILITY	END MOBILITY	STATUS	RECEIVING INSTITUTION
€ Upload Short Term	~	mikeFirst	mikelast	2021-05-20	2021-06-20	Unsigned	European University Foundation - Brussels office
Applications IIA	~	mikeFirst	mikelast	2021-05-20	2021-06-20	Unsigned	European University Foundation - Brussels office
Erasmus+ App	~	mikeFirst	mikelast	2021-05-20	2021-06-20	Unsigned	European University Foundation - Brussels office
		mikeFirst	mikelast	2021-05-20	2021-06-20	Unsigned	European University Foundation - Brussels office
		mikeFirst	mikelast	2021-05-20	2021-06-20	Unsigned	European University Foundation - Brussels office

EWP Dashboard		Applications for Outgoing Students	Erasmus+					karaoglanoglou@gn	nail.com   🚀 🦨	9 @ \$   0+
My University	$\sim$									
OLA	$\sim$	APPLICATION INFO								
Short Term	$\sim$	ID 0b2648bc-469d-4b92-821c-0b	0b457c0ff2		STATUS Submitted	ACADEMIC YEA 2022/2023	R ACADEM 2022/202		I <mark>ON TIME</mark> 22, 13:42 EEST	<b>B</b>
Applications	~									
<ul> <li>⊖ Outgoing Students</li> <li>⊕ Incoming Students</li> <li>■ Requirements</li> </ul>		General Info Document	s							
IIA	$\sim$	STUDENT INFO								
Erasmus+ App	~	NAME Test Test	EMAIL test@email.cor	n		STUDY LEVEL Master's degree		STUDY FIELD Music and performing arts		
		DESTINATION HEIS								
		INSTITUTION / FACULTY		AVAILABLE SPOTS		NO	MINATED STUDENTS	DURATION		
		European University Founda	ation - Brussels office	test Institution Faculty test			10	Faculty test Faculty test		ATE 🗸
		European University Founda	ation - Brussels office	test Institution Faculty test			10	Faculty test Faculty test		ATE V
								WAITING LIST	× REJECT	<b>Î</b> DELETE





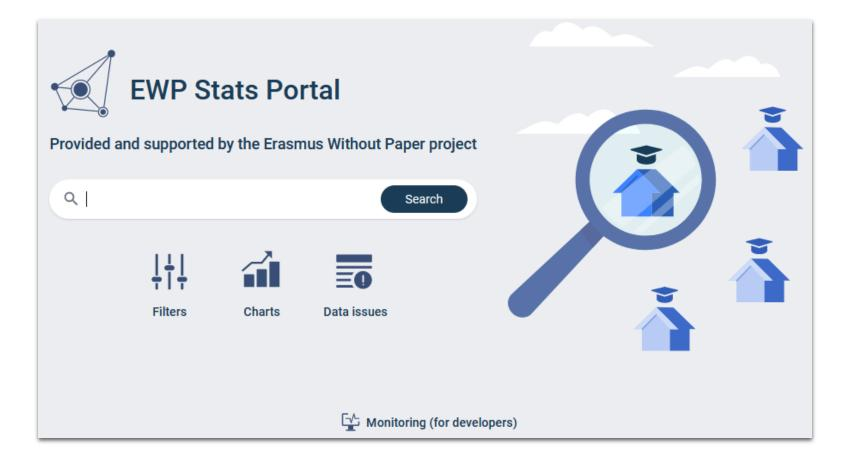
- ✓ In an open network of trust, the individual nodes are responsible for the diligence about their implementation.
- Implementation issues prevent interoperability and had a negative spill-over to end users.
- Enhancements of central network components are under control of the body operating the infrastructure.
- Implementation by third-party providers and in-house solutions are an external factor difficult to control.
- ✓ Different options to address this challenge were discussed with all involved parties.





## **EWP Stats Portal and Monitoring system**





EWP Stats portal: <u>https://stats.erasmuswithoutpaper.eu/</u> Based on ECHE List API : <u>https://eche-list.erasmuswithoutpaper.eu</u>







<u> </u>	
Number of ECHE Holders	5424
Number of countries	33
Number of providers	49
IIA - Connected	2695
IIA - Exchanging	2493
Outgoing LA - Connected	2502
Outgoing LA - Exchanging	1965
Incoming LA - Connected	2488
Incoming LA - Exchanging	1946

Country	Number of Providers
Spain	15
Belgium	9
Czechia	8
Austria	6
Italy	6
Portugal	6
France	5
Netherlands	5
Finland	4
Germany	4
Poland	4
Sweden	4
Denmark	3
Hungary	3
Ireland	3
Norway	3
Slovakia	3
Slovenia	3
Turkiye	3

Provider	Number of Countries	Number of HEIs
EWP Dashboard	32	2294
Mobility-Online	21	294
QS MoveON	13	199
KION	1	40
CINECA Consorzio Interuniversitario	1	38
MUCI	1	38
SoleMove	5	29
SIGMA Gestión Universitaria, AIE	1	15
CACI	1	13
University of West Bohemia	1	12
ErasmusJET	1	11
Digitalis Informatica, Lda	1	7
Be Smart s.r.l.	1	6
University of Almería	1	6
IS4U	2	4
Masaryk University	1	4
Cantieri Informatici Srl	1	3
XWS	1	3
Hasselt University ISA	2	2
Fachhochschule Kufstein Tirol	1	2



### Top 10 HEIs with the highest number of approved IIAs/LAs



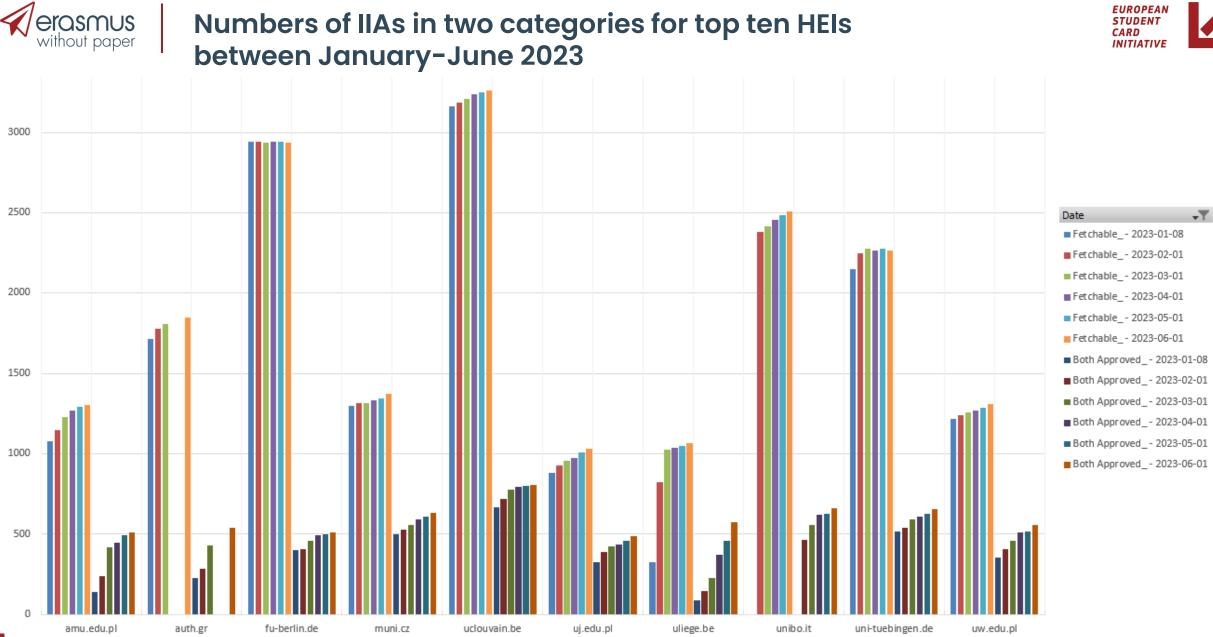
Top 10 HEIs with the highest number of **approved IIAs** 

#### Top 10 HEIs with the highest number of **approved Outgoing LAs**

HEI	Provider	Approved	Total	Approval Rates
Universite Catholique de Louvain	Mobility-Online	809	3263	24,79%
University of Bologna	University of Bologna	661	2507	26,37%
Eberhard Karls Universitaet Tuebingen	Mobility-Online	657	2267	28,98%
Masarykova Univerzita	Masaryk University	631	1372	45,99%
Universite de Liege	University of Liège	576	1065	54,08%
Uniwersytet Warszawski	MUCI	557	1309	42,55%
Aristotelio Panepistimio Thessalonikis	Aristotelio Panepistimio Thessalonikis	540	1849	29,20%
Freie Universitaet Berlin	QS MoveON	514	2937	17,50%
Uniwersytet im. Adama Mickiewicza w Poznaniu	MUCI	513	1302	39,40%
Uniwersytet Jagielloński	MUCI	490	1035	47,34%

	-	-	-	-
HEI	Provider	Approved	Total	Approval Rates
Universitat de Barcelona	Mobility-Online	1399	1928	72,56%
Vysoka Skola Ekonomicka v Praze	EWP Dashboard	982	2292	42,84%
Masarykova Univerzita	Masaryk University	893	1877	47,58%
Universidad Politecnica de Madrid	EWP Dashboard	863	3283	26,29%
Technische Universitaet Muenchen	EWP Dashboard	851	2248	37,86%
Albert-Ludwigs-Universitaet Freiburg	Mobility-Online	826	1024	80,66%
Universitat Wien	Mobility-Online	825	1473	56,01%
Rheinisch-Westfaelische Technische Hochschule Aachen	EWP Dashboard	811	2341	34,64%
Rijksuniversiteit Groningen	Mobility-Online	779	898	86,75%
Eotvos Lorand Tudomanyegyetem	EWP Dashboard	750	2111	35,53%

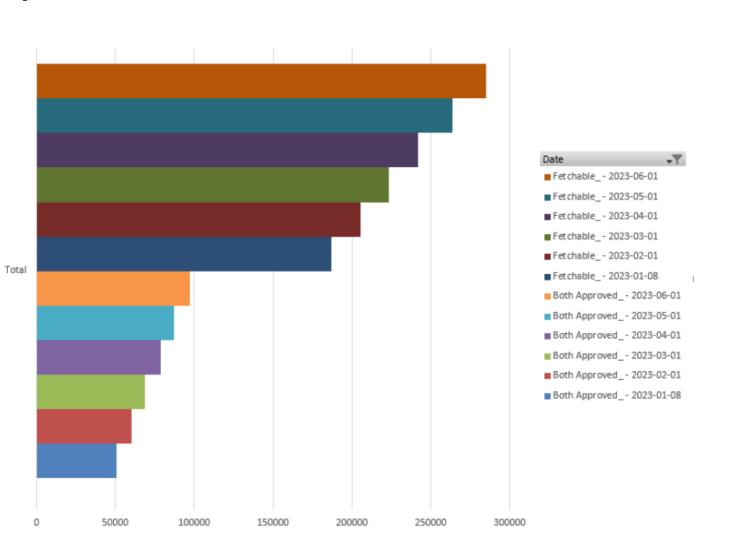








# Total numbers of IIAs in two categories between January-June 2023

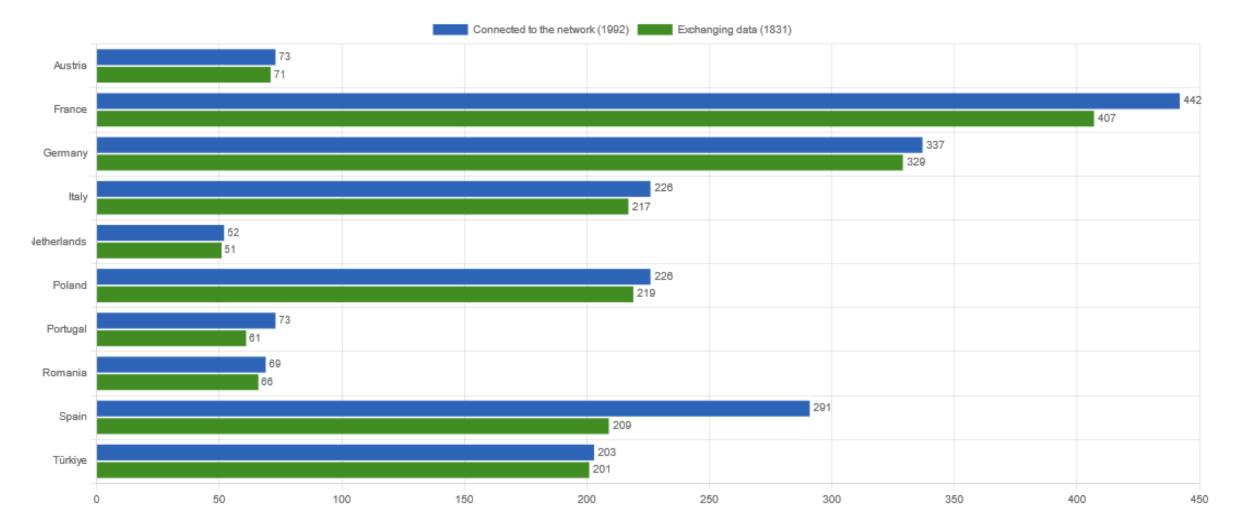






# Top ten countries in the number of institutions connected to the network/exchanging data for IIAs in June 2023

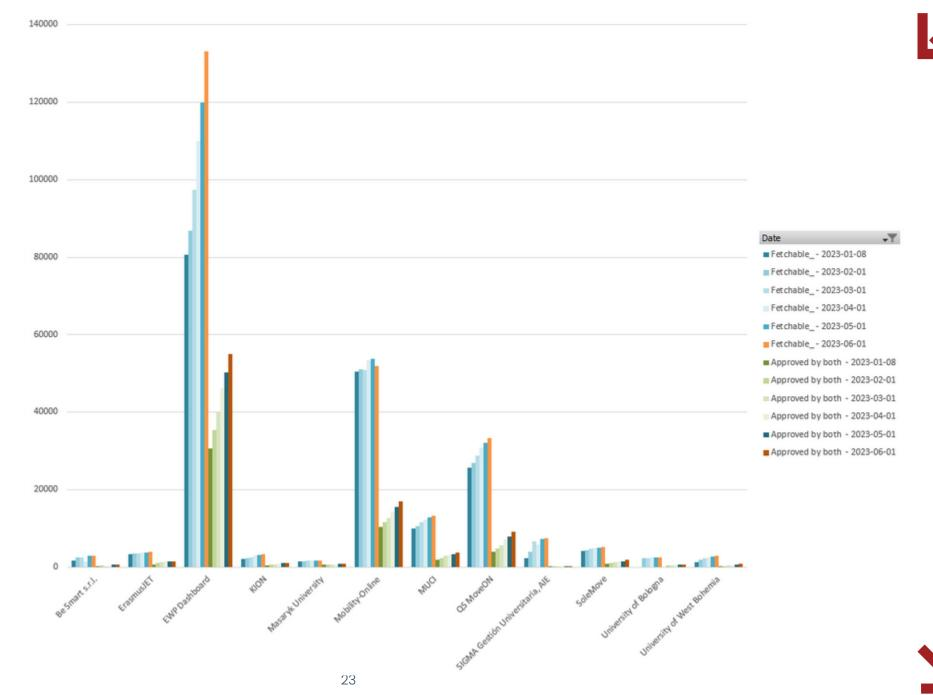






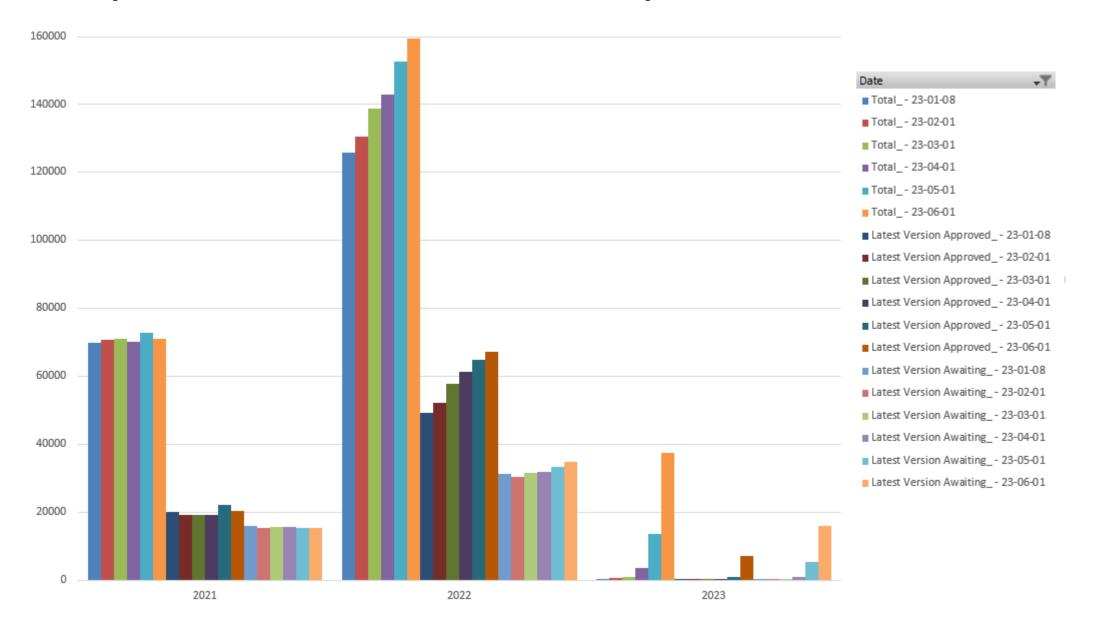


Numbers of IIAs in two categories for the largest providers between January-June 2023





# Numbers of Outgoing LAs in three categories grouped by academic year (2021, 2022, 2023) between January-June 2023





#### Erasmus+ Annual Report 2021 Annex

Higher education Projects contracted under calls 2021

https://op.europa.eu/en/pub lication-detail/-/publication/757368ca-7b6e-11ed-9887-01aa75ed71a1

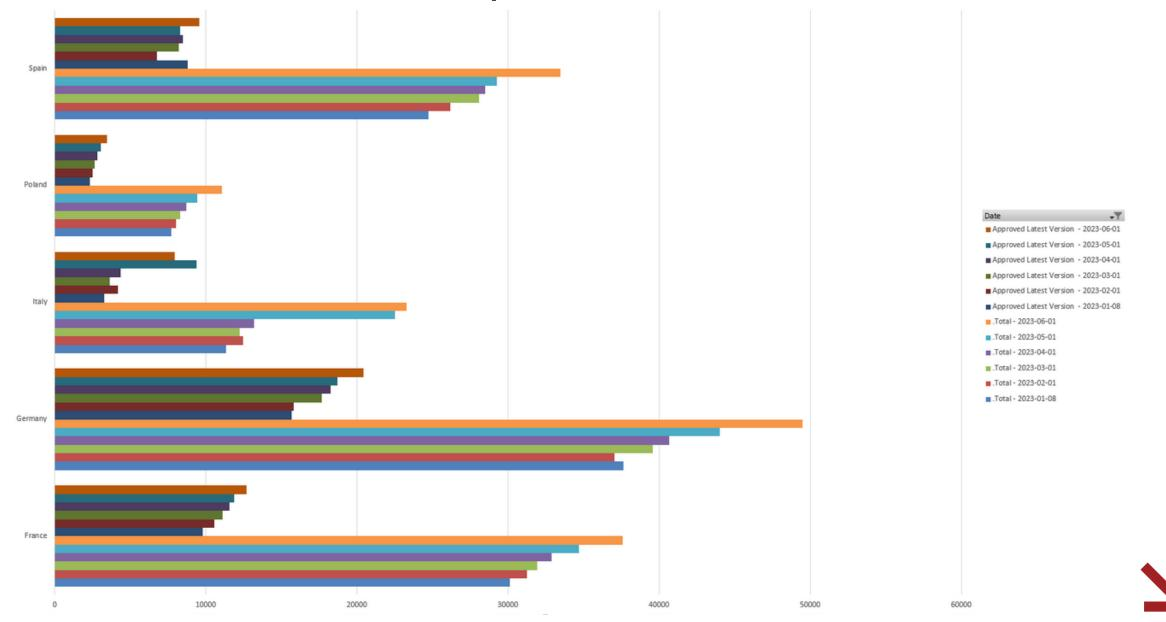
Country	Projects	Grants (in EUR)	Organisations	Expected participants	
Austria	88	22 297 114	158	7 770	
Belgium	92	42 429 900	262	12 405	
Bulgaria	62	15 417 965	108	5 019	
Croatia	45	10 272 208	73	3 009	
Cyprus	32	4 337 300	51	1 193	
Czech Republic	68	22 491 777	141	8 305	
Denmark	45	13 876 819	90	4 954	
Estonia	23	8 366 134	56	2 369	
Finland	52	20 711 091	135	5 064	
France	733	140 727 986	1 359	43 683	
Germany	373	117 766 380	703	42 761	
Greece	48	21 423 420	133	8 303	
Hungary	61	23 158 712	131	7 248	
Iceland	10	2 385 555	23	571	
Ireland	40	17 004 947	87	3 414	
Italy	311	94 218 635	686	33 116	
Latvia	53	9 900 143	87	3 195	
Liechtenstein	3	598 380	7	70	
Lithuania	44	11 418 283	93	4 507	
Luxembourg	7	2 229 204	23	847	
Malta	6	2 519 328	16	649	
Netherlands	64	41 337 557	245	8 411	
North Macedonia	22	2 629 231	43	707	
Norway	41	17 022 664	104	4 472	
Poland	266	66 051 488	423	20 247	
Portugal	106	41 827 060	388	13 617	
Romania	92	34 706 997	181	11 521	
Serbia	33	2 561 746	48	695	
Slovakia	45	13 450 920	108	4 613	
Slovenia	61	8 674 981	140	2 004	
Spain	771	118 044 815	1 395	40 593	
Sweden	52	18 497 675	112	5 499	
Türkiye	246	45 070 670	498	17 894	
Totals	3 995	1 013 427 086	8 107	328 725	

EUROPEAN STUDENT CARD INITIATIVE



# Numbers of Outgoing LAs in two categories for chosen countries between January-June 2023

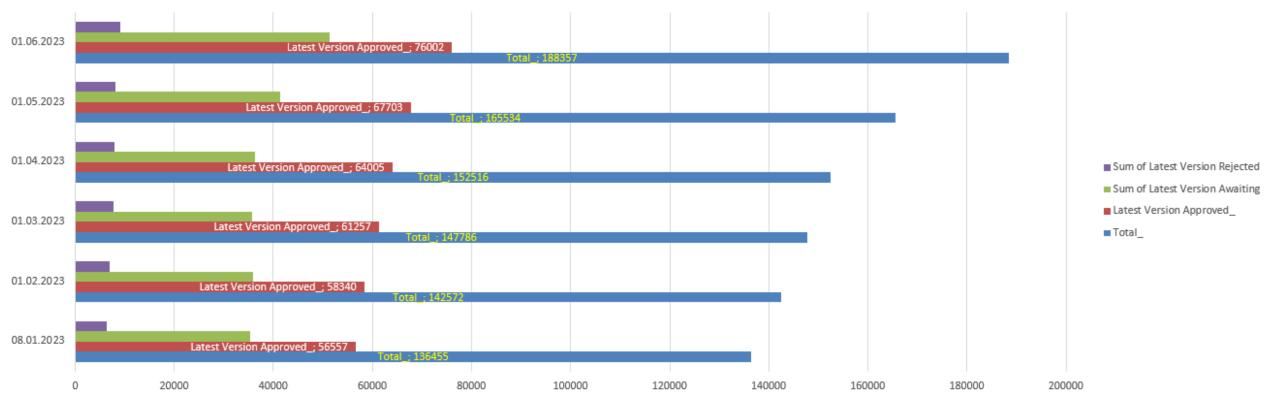






# Total numbers of Incoming LAs in four categories between January-June 2023







### Monitoring system – <u>https://stats.erasmuswithoutpaper.eu/monitoring</u>



#### Results (29)

#	Timestamp (UTC) ↓	Client HEI ID	Client provider	Server HEI ID	Server provider	API	Error type	HTTP code	Message
1	2023-06-07 18:10:21	muni.cz	Masaryk University (ISOIS)			omobility- las 🖸	INVALID_RESPONSE	200	Attribute "status" of the tag "omobility-las-get-response/la/changes- proposal/components-studied/component" should not be present.
2	2023-06-07 17:35:30	muni.cz	Masaryk University (ISOIS)			omobility- las ⊠	INVALID_RESPONSE	200	Attribute "status" of the tag "omobility-las-get-response/la/changes- proposal/components-studied/component" should not be present.
3	2023-06-07 17:02:12	po.edu.pl	MUCI (USOS IRK)		E	omobility- las ⊠	INVALID_RESPONSE	200	No LA has been returned by HEI uco.es for omobility -2051577660, despite having sent us a notification.
4	2023-06-07 17:00:10	po.edu.pl	MUCI (USOS IRK)		E	omobility- las 🗹	INVALID_RESPONSE	200	No LA has been returned by HEI uco.es for omobility -2113139316, despite having sent us a notification.
5	2023-06-07 16:54:40	po.edu.pl	MUCI (USOS IRK)		E	omobility- las ⊠	INVALID_RESPONSE	200	No LA has been returned by HEI uco.es for omobility -1345085021, despite having sent us a notification.
6	2023-06-07 16:05:29	muni.cz	Masaryk University (ISOIS)			omobility- las 🗹	INVALID_RESPONSE	200	Attribute "status" of the tag "omobility-las-get-response/la/changes- proposal/components-studied/component" should not be present.
7	2023-06-07 16:00:03	amu.edu.pl	MUCI (USOS IRK)			omobility- Ias ⊠	INVALID_RESPONSE	200	Missing ESI.





### Monitoring system – sending alerts by emails



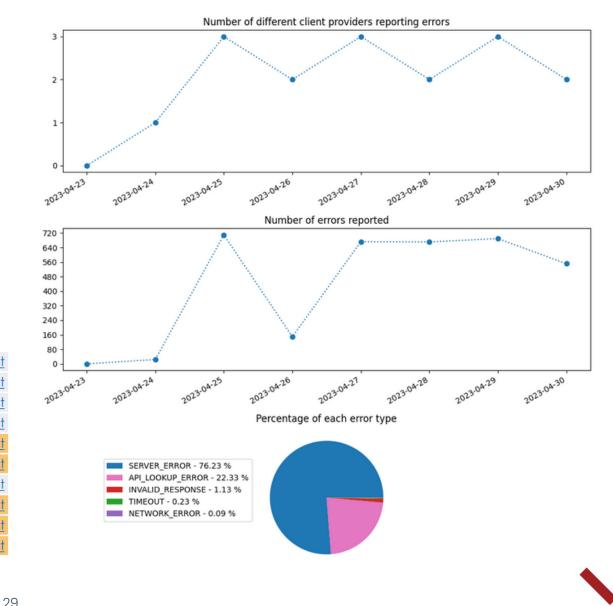
#### Dear EWP Admin,

This is a periodic report about issues encountered by the EWP Network clients when making requests to servers managed by you. Errors can arise for a variety of reasons: bugs in implementation, incorrect data, unreachable servers etc. More information is available in the <u>Monitoring API</u> <u>specification</u>.

These are the issues that have been collected since the previous report on 23 April 2023, 06:00 (UTC). Errors that appeared for the first time in the last 14 days are highlighted in orange. Empty value in the "Server provider" column means that the provider could not be matched exactly and the issue may not necessarily concern you.

Server provide	r API	Error type	HTTP code	Client providers	Entries	
E E	e iias	SERVER_ERROR	502	1	219	<u>View list</u>
E	omobility-la-cnr	SERVER_ERROR	502	1	153	<u>View list</u>
E	e omobility-las	SERVER_ERROR	502	1	153	<u>View list</u>
E	omobilities	API_LOOKUP_ERROR		1	138	<u>View list</u>
E E	e iias	INVALID_RESPONSE	200	1	11	$\underline{Viewlist}$
E E	e iias	SERVER_ERROR	500	1	7	$\underline{Viewlist}$
E	omobilities	INVALID_RESPONSE	200	1	5	<u>View list</u>
E E	e iias	NETWORK_ERROR		1	1	$\underline{Viewlist}$
E E	omobility-la-cnr	NETWORK_ERROR		1	1	$\underline{View}\underline{list}$
e	e omobility-las	NETWORK_ERROR		1	1	$\underline{View}\underline{list}$

#### https://stats.erasmuswithoutpaper.eu/monitoring







- The whole EWP ecosystem is constantly evaluated to pave the way for a stable network operation.
- The Stats portal (actively) collects statistics from the nodes, while the Monitoring system (passively) gathers error reports. Both tools increase the transparency of the state of readiness of EWP Network users to exchange data.
- The growing numbers shown by the tools are a measurable indicator of the success of the EWP network, which translates into the growing satisfaction of its users
- Support from Europen Commission and DG EAC under ESCI/EWP+ is crucial for the success of digitalisation of the Erasmus+ programme (on a policy and financial level).
- ✓ The main goal behind this digitalisation initiative is to smoothly connect people.





Acknowledgments





Erasmus Without Paper+ is funded under the Framework Contract for Services, number EAC-2020-OP-0008-Lot1.

MUCI programmers designed and developed the Stats Portal and the Monitoring system

The sole responsibility of this publication lies with the project consortium. The European Union is not responsible for any use that may be made of the information contained therein.





## Janina Mincer-Daszkiewicz, jmd@mimuw.edu.pl

http://support.erasmuswithoutpaper.eu



